Logo Variations

Two Types



Main Logo - Horizontal
Start inspired with thousands of templates, collaborate with ease, and engage your audience with a memorable Canva Presentation.



Secondary Logo - Vertical

Start inspired with thousands of templates, collaborate with ease, and engage your audience with a memorable Canva Presentation.




Main Logo Elements

Logo Mark

Word Mark

Start inspired with thousands of templates, collaborate with ease, and engage your audience with a memorable Canva Presentation.





Rules of application


Do's and Don'ts

Present with ease and wow any audience with Canva Presentations. Choose from over a thousand professionally-made templates to fit any objective or topic. Make it your own by customizing it with text and photos.



DO NOT change the color.

Use colors in the palette.



DO NOT crop the logo.

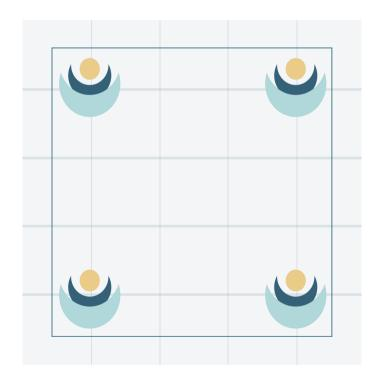


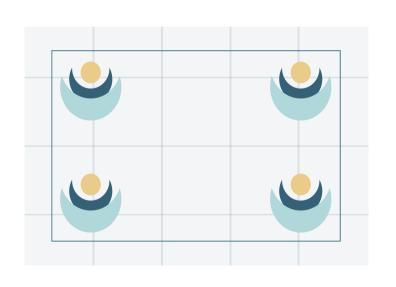
DO NOT rotate the logo.

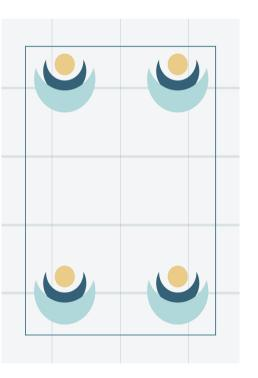


Usage Examples

Proper Logo Placement







Physical Assets Digital Assets Promotional